MODERN Latchsets Product Data

PRODUCT DATA

Knob & Lever Latchsets

- Will fit 2¹/₈" bore.
- For residential and commercial use. Consult with OMNIA for commercial applications.
- $2^{3}/8^{"}$ and $2^{3}/4^{"}$ backsets available.
- Supplied for 2³/₈" backset and 1³/₈" door thickness unless otherwise specified.
- All lever latchsets meet ADA accessibility requirements.
- Each set consists of solid brass knobs or levers, concealed screw finished roses, metal thru-bolting rose cassette, latch, strike, dust box, faceplate, spindle, all necessary mounting screws, installation template and instructions.

Concealed Screw Roses

Modern	2 ⁹ /16" dia. x ³ /8" proj.
Square	2 ⁹ /16" sq. x ⁷ /16" proj.
Modern 50	2" dia. x ³⁄₃" proj.
Square 50	2" sq. x ³/8" proj.

Tubular Latch Features

- All dimensions are standard to fit existing bores for replacement installations.
- Tough, non-rusting materials used throughout. Face covers and strikes are solid brass. No. 013 "T" strike supplied as a standard or No. 014 "Full Lip" strike as an option. No. 019 4⁷/₈" ASA strike also available (add \$15 to cost of latchset). Specify when ordering.
- Critical interior parts are made of solid brass.
- For over fifty-five years OMNIA's latches have been opening and closing millions of doors all around the world.
- 28° rotation to retract latch.



and Eatenes		20
105KPA38:	2³⁄8" backset, passage knob latch	1(
105KPA34:	2³/4" backset, passage knob latch	1(

106KPR38: 2³/₈" backset, privacy knob latch

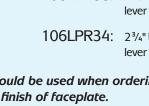
Knob Latches

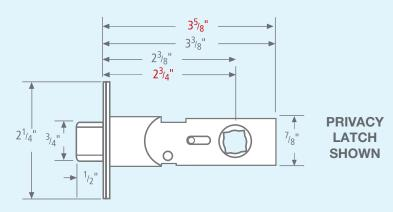
106KPR34: 2³/₄" backset, privacy knob latch

Lever Latches		
105LPA38:	2³⁄8" backset, passage lever latch	
105LPA34:	2³/4" backset, passage lever latch	
106LPR38:	2³/8" backset, privacy lever latch	
106LPR34:	2³/₄" backset, privacy lever latch	

The above part numbers should be used when ordering latch only. Specify finish of faceplate.

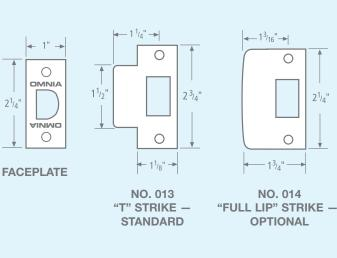


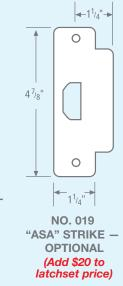




SPECIFY 23/8" OR 23/4" BACKSET.

DRAWINGS NOT TO SCALE





MODERN Latchsets Product Data

Functions

- **PA Passage:** Latch operates by lever (or knob) from either side of door.
- **PR Privacy:** Latch operates by lever from either side of door. Push button on interior rose engages privacy; emergency release hole is on exterior rose. Turning inside lever will release privacy and retract latchbolt. For bathroom or bedroom.
- **SD Single Dummy:** Lever trim on one side of the door only. Surface mounted. For pair dummy, order two single dummies.

(SEE PD & SD ILLUSTRATIONS ON PAGE 93)

Sub-Rose Cassette Features

Metal sub-roses feature self-aligning thru-bolts. Springassisted outside and inside. Three spring tensions are available: Knob Strength, Lever Strength and Heavy Duty Lever Strength.

#981/K Sub-Rose Cassette: Knob Strength Spring
#981 Sub-Rose Cassette: Lever Strength Spring
#982/K Sub-Rose Cassette: Knob Strength Spring
#982 Sub-Rose Cassette: Lever Strength Spring
#982/PD Sub-Rose Cassette: Pair Dummy



MODERN Latchsets Product Data

PRODUCT DATA

Roses

Single Dummy Rose

